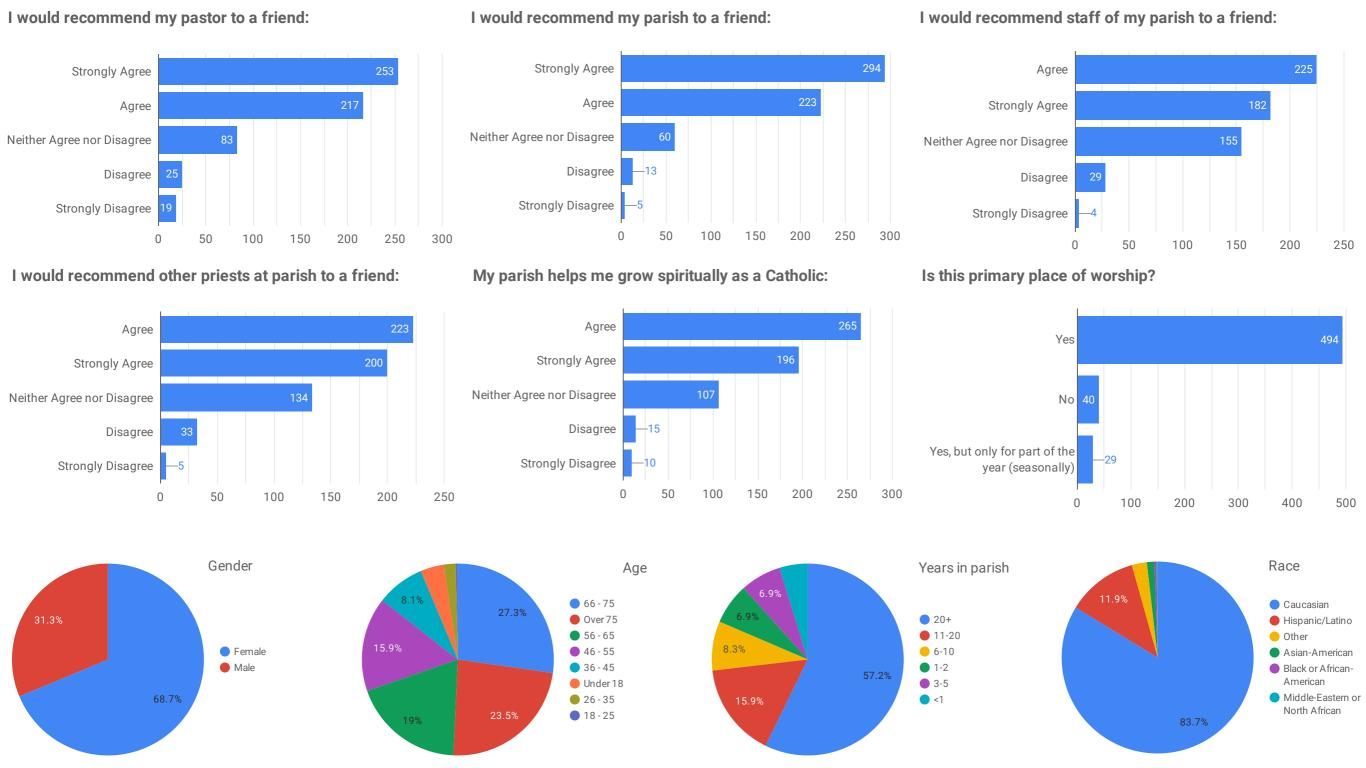
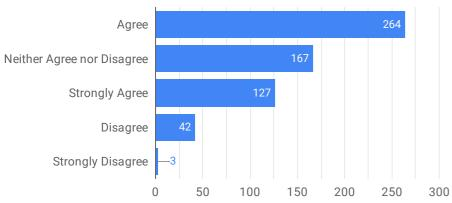
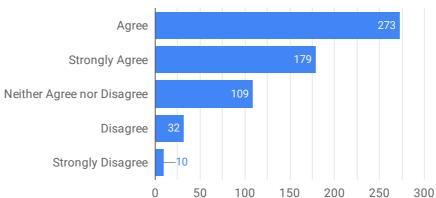
#### Parish makes me feel welcome and accepted: Parish provides me with opportunties to serve those in need: Parish provides a community to support me: Strongly Agree Agree Agree Strongly Agree Agree Strongly Agree Neither Agree nor Disagree Neither Agree nor Disagree Neither Agree nor Disagree Disagree Disagree Disagree Strongly Disagree Strongly Disagree Strongly Disagree 250 300 50 100 150 200 300 50 200 250 100 150 50 150 200 250 100 Parish involves me in decisions regarding future of parish: Parish provides me with transparent info on parish finances: Parish makes info about parish easy to find: Agree Strongly Agree Agree 204 Strongly Agree 254 Neither Agree nor Disagree 184 Agree Neither Agree nor Disagree Strongly Agree Neither Agree nor Disagree Disagree Disagree Disagree Strongly Disagree Strongly Disagree Strongly Disagree 250 50 100 150 200 250 300 0 50 150 200 100 0 400 100 200 300 Gender Race Years in parish Age 11.9% 66-75 Caucasian 27.3% 6.9% Over 75 0 20+ Hispanic/Latino **11-20 56 - 65** Other 8.3% **46 - 55** 6-10 Female Asian-American Male **1**-2 **36-45** Black or African-57.2% American 3-5 Under 18 Middle-Eastern or 68.7% **26-35 -** <1 North African 23.5% **18-25** 83.7%



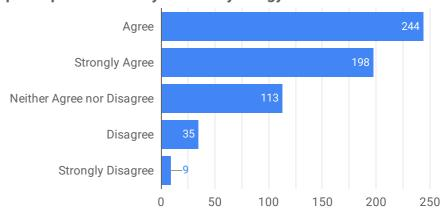
# Parish helps me develop a personal prayer life that connects me with God:



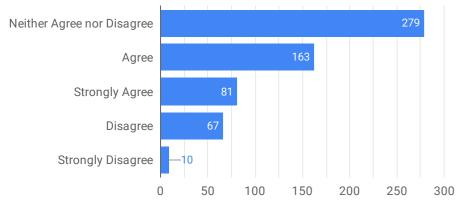
## Parish helps me by offering vibrant and engaging Sunday masses:



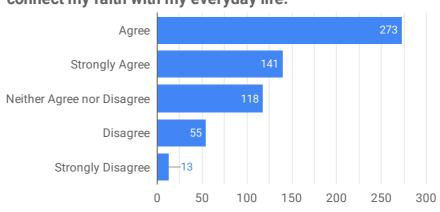
Parish helps me by offering music that deepens desire to participate more fully in Sunday liturgy:



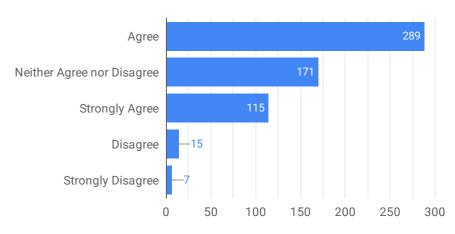
Parish helps me by connecting me with a small faithsharing group:

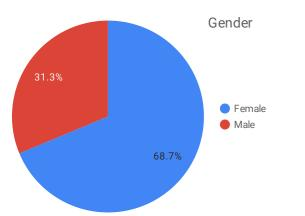


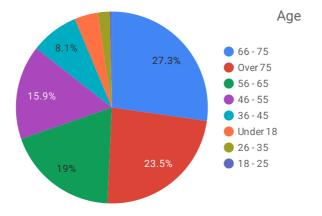
Parish helps me by providing preaching and homilies that connect my faith with my everyday life:

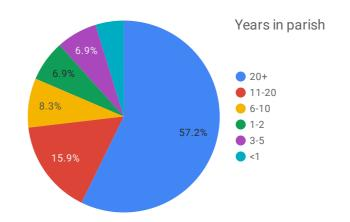


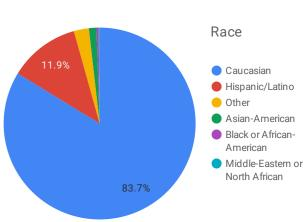
Parish helps me by forming me as a disciple of Jesus Christ:



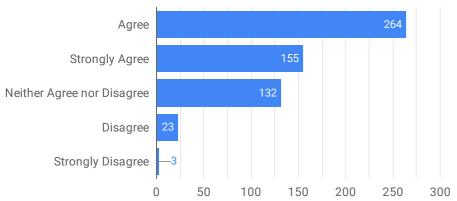




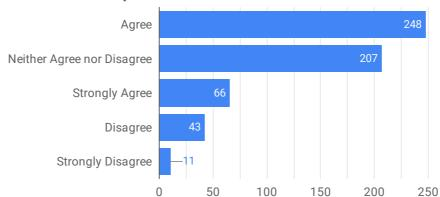




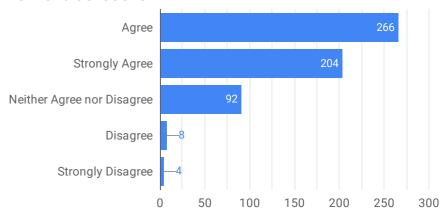
# Provide high-quality events and other opportunities to which I can invite people:



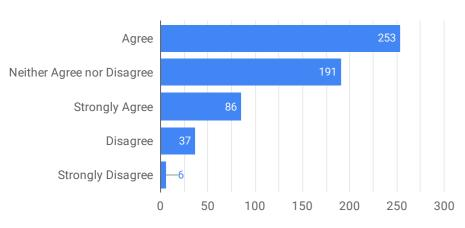
# Growing my confidence in the Church's teaching so I can answer other's questions:



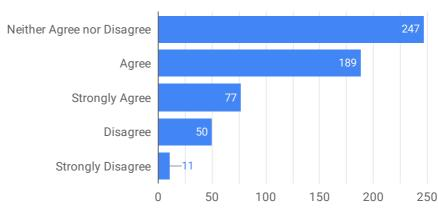
# Exhibiting care to members of community through charitable work and donations:



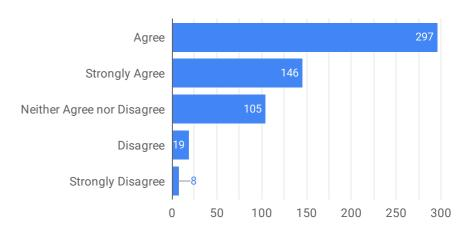
### Teaching me how to share the story of Jesus:

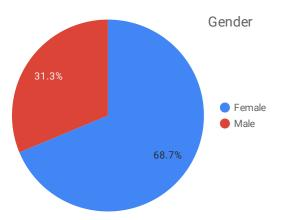


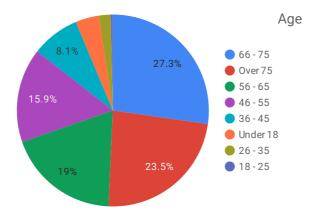
Teaching me how to share my personal witness story:

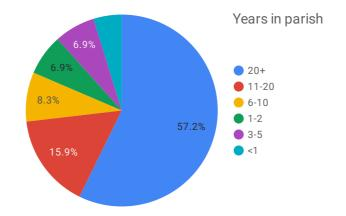


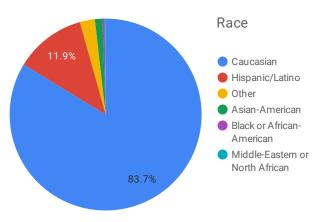
Helping me recognize how God is working in my life:



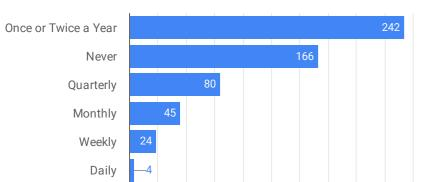






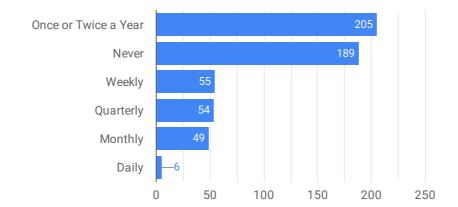


## Invited someone to join me for an activity at the parish:

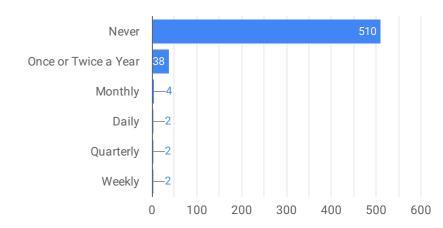


100

### Invited someone to join me for Mass:

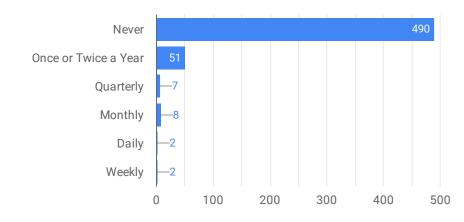


### Invited a man to consider a vocation to the priesthood:

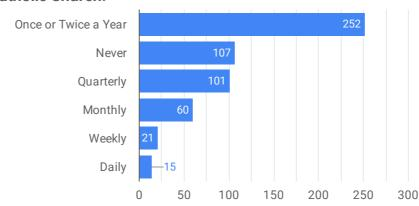


Invited someone to consider a vocation to religious life:

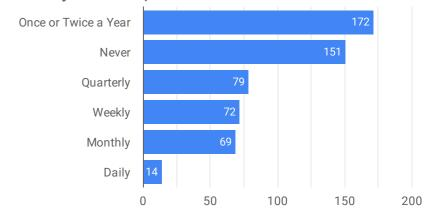
50

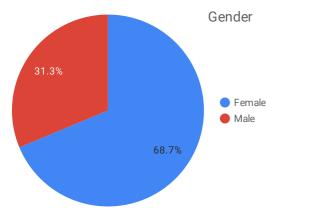


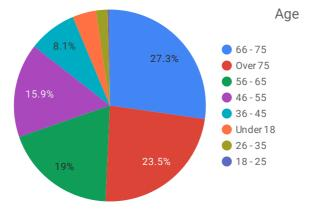
Answered another person's question about a teaching of the Catholic Church:



Volunteered to serve a member of our community (not necessarily a Catholic):



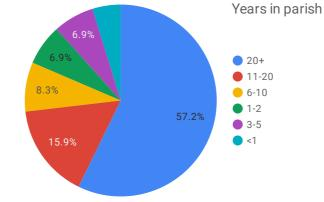


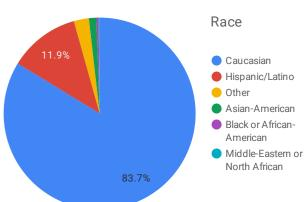


250

200

150

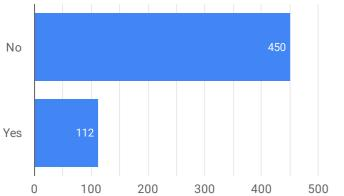




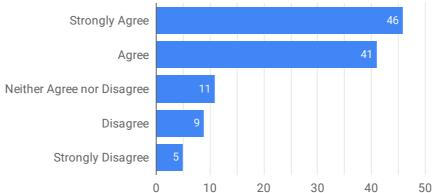
#### Shared the story of Jesus with another person: Shared my personal witness story with another person: Prayed with another person outside of Mass: Once or Twice a Year Never Once or Twice a Year Once or Twice a Year Never Never Quarterly Quarterly Weekly Monthly Monthly Quarterly Weekly Weekly Daily Daily Daily Monthly 50 150 200 250 100 150 200 0 50 100 25 50 75 100 125 150 Bible study or prayer group (in person or online): **Attended Mass:** Individual prayer time with God: 349 Never Weekly Daily Once or Twice a Year Weekly Daily Weekly Never Monthly Monthly Once or Twice a Year Quarterly Daily Quarterly Once or Twice a Year Quarterly Monthly Never 100 200 300 400 300 400 100 200 0 400 500 100 200 300 Gender Race Years in parish Age **66-75** Caucasian 27.3% Over 75 **20+** Hispanic/Latino **11-20 56 - 65** Other 8.3% **46 - 55** 6-10 Female Asian-American Male **36-45 1**-2 Black or African-57.2% American Under 18 3-5 Middle-Eastern or 68.7% **26-35 1** North African 23.5% **18-25** 83.7%

#### The Sacrament of Reconciliation (Confession): **Pastoral Counseling or Spiritual Direction:** A parish social event: Once or Twice a Year Never Once or Twice a Year Once or Twice a Year Never 204 Quarterly Quarterly Quarterly Monthly Monthly Monthly Never Weekly Weekly Weekly Daily Daily Daily 200 300 400 500 100 300 50 200 250 0 100 150 50 100 150 200 250 **Eucharistic adoration: Catholic Devotions:** A retreat: 271 Once or Twice a Year 440 Never Never Once or Twice a Year Once or Twice a Year Never Weekly Quarterly Daily Quarterly Monthly Weekly Monthly Weekly Quarterly Daily Daily Monthly 100 150 200 250 300 500 50 0 200 300 400 100 0 50 150 200 100 Gender Race Years in parish Age **66-75** Caucasian 27.3% Over 75 0 20+ Hispanic/Latino **11-20 56-65** Other 8.3% **46 - 55** 6-10 Female Asian-American Male **36-45 1**-2 Black or African-57.2% American Under 18 3-5 Middle-Eastern or 68.7% **26-35 1** North African 23.5% **18-25** 83.7%

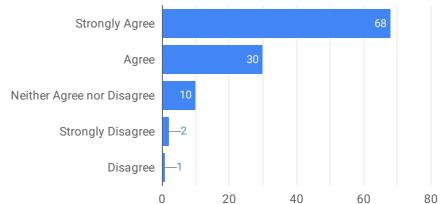
### Do you have school age children?



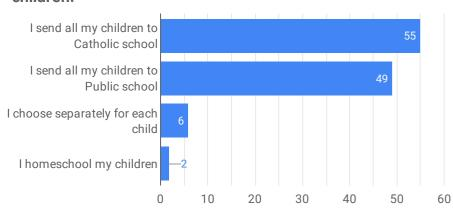
## I have adequate support from my parish to help my child(ren) grow as a disciple of Jesus Christ



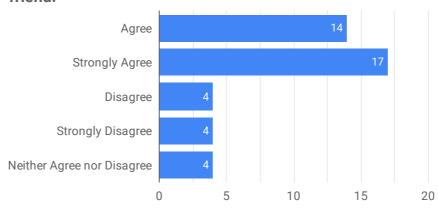
## One of my most important responsibilities as a parent is helping my child(ren) to know Jesus:

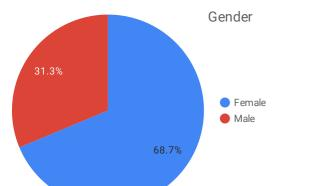


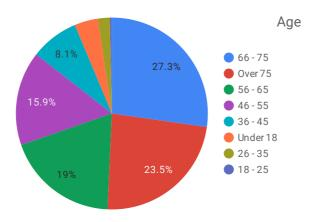
## Which best describes how to choose to educate your children:

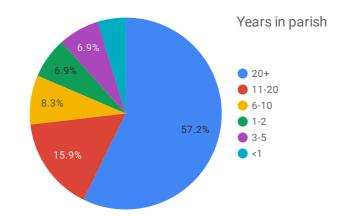


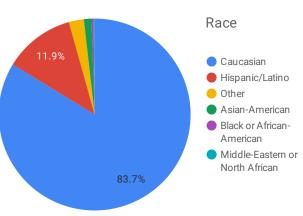
## I would recommend my parish's religious education to a friend:



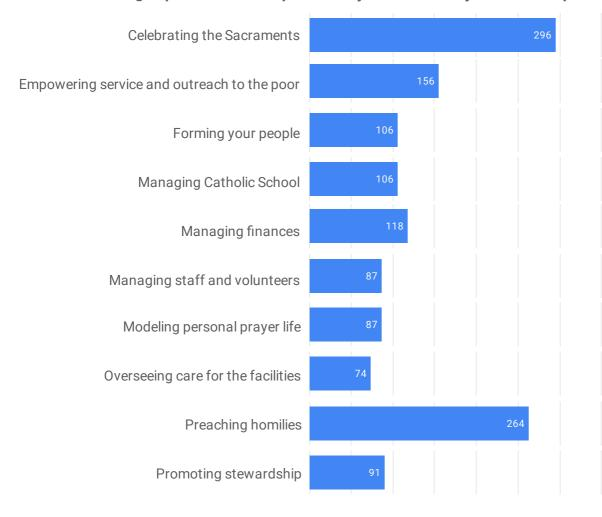


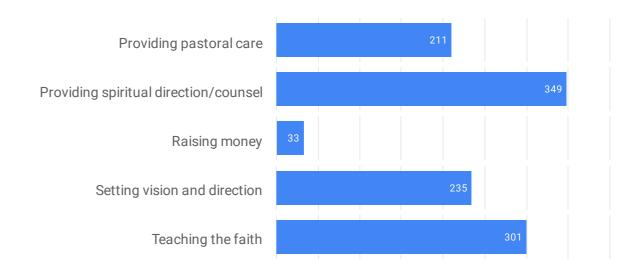


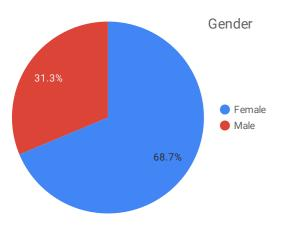


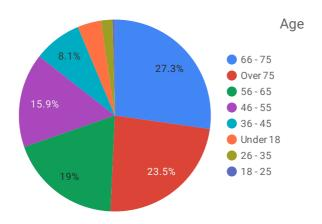


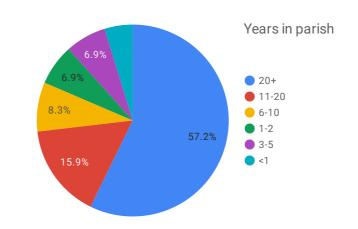
### Which of the following expectations for a pastor for your community are most important? (selected 5)

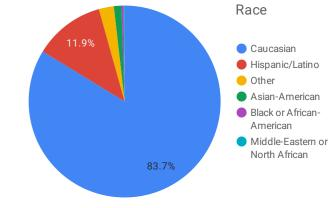




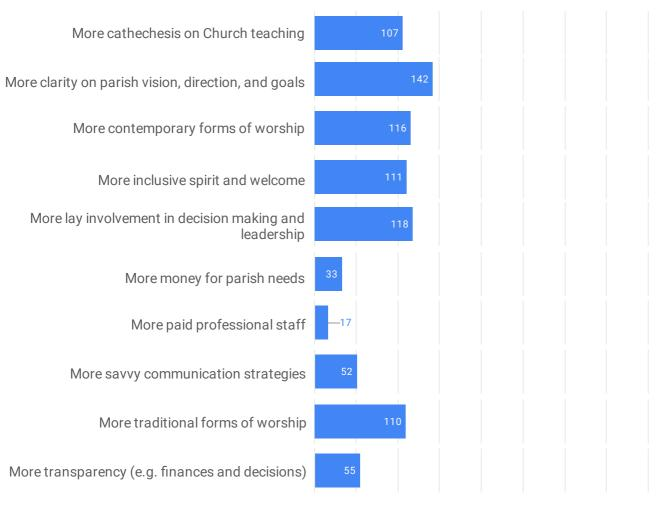


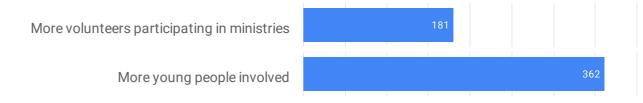


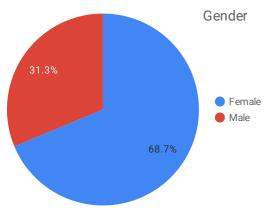


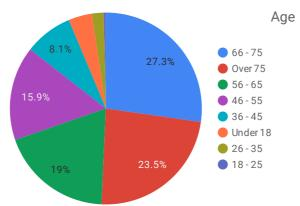


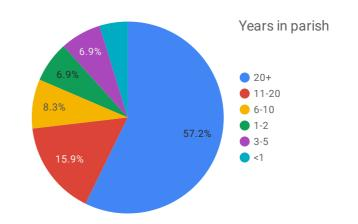
### All parishes have opportunities for growth, which of the following does the parish needs more of: (select 3)

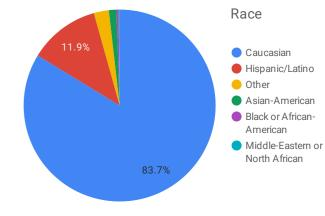












#### Which factors are most influential to keeping someone connected in the life of the parish, based on your current experience (select 3): Parish-organized service and outreach to the Celebration of the Eucharist community Parish-supported faith sharing opportunities Hospitality and Welcome (e.g. small groups, bible study) Intentional Invitation (e.g. by pastor or parish Prayer and Worship (outside of Mass) staff, ministry sign-up weekends) Parish care and support for life events Regular access to Eucharistic Adoration and (e.g. death/illness, weddings, family issue) Confession Parish-hosted or sponsored retreats Relationship with other parishioners Parish-hosted social events Relationship with the pastor(s) Select the two most important things you would want to take away from a homily at your parish: Knowledge Call to Action Love for Scripture Desire to Grow Spiritually Relevance Hope Truth Joy Gender Race Years in parish Age 11.9% 8.1% 66-75 Caucasian 27.3% 31.3% Over 75 20+ Hispanic/Latino 56 - 65 **11-20** Other 8.3% **46 - 55** 6-10 Female Asian-American 1-2 Male **36-45** Black or African-57.2% 3-5 American Under 18 68.7% Middle-Eastern or **1 26 - 35** North African 23.5% **18-25** 83.7%

#### What Mass time do you most frequently attend: How often do you attend mass: Do you have school age children? Sunday Early Morning (start time on or Weekly 424 before 8:55 am) Daily No Sunday Late Morning (start time between 10:30 am and 11:55 am) Monthly Saturday Evening Quarterly Sunday Mid-Morning (start time between Once or Twice a Year 9:00 am and 10:25 am) Yes Sunday Early Afternoon (start time Never between 12:00 pm and 1:55 pm) 200 400 500 100 300 50 75 100 125 150 175 100 200 300 400 500 Approximate total annual contributions to parish: Household status: Approximate household pre-tax income: I prefer not to respond I prefer not to respond Married 376 \$1,000 - \$2,499 \$50,000 - \$99,999 \$2,500 - \$4,999 \$25,000 - \$49,999 Single \$500 - \$999 \$100,000 - \$149,999 \$100 - \$499 \$150,000 - \$199,999 \$0 - \$99 Widowed Greater than \$250,000 \$5,000 - \$9,999 0 - \$24,999 \$10,000 - \$24,999 Divorced \$200,000 - \$249,999 Greater than \$25,000 50 300 400 0 100 150 200 0 100 200 0 25 50 75 100 125 150 Gender Race Years in parish Age 11.9% **66-75** Caucasian 27.3% Over 75 0 20+ Hispanic/Latino 11-20 56 - 65 Other 8.3% **46 - 55** 6-10 Female Asian-American Male **36-45 1**-2 Black or African-57.2% American 3-5 Under 18 Middle-Eastern or 68.7% **26-35 -** <1 North African 23.5% **18-25** 83.7%